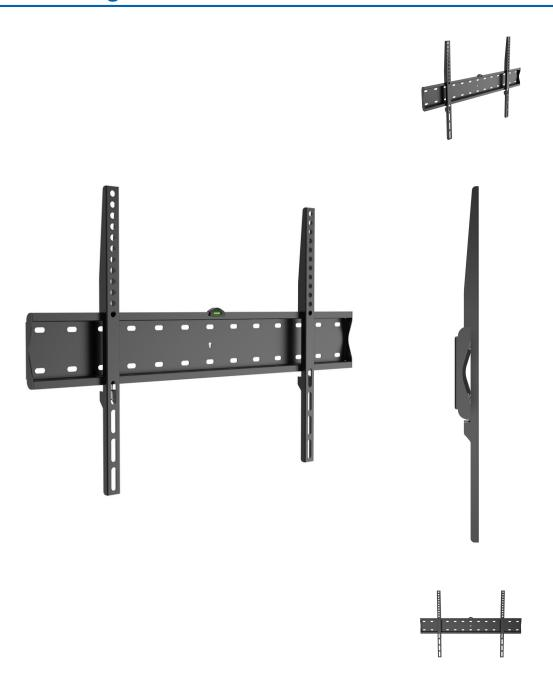

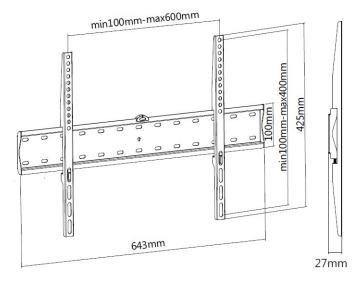


# 650330 37"-70" Fixed TV Slim Wall Mount Bracket

## **Product Images**









### **Short Description**

- 1. Max. VESA: 600x400
- 2. Max. Load Capacity: 40Kg
- 3. Slide-in wall plate provides easy access for attachment and detachment
- 4. Integrated bubble level assures easy installation alignment
- 5. VESA standards compliant

#### **Description**

The equip® TV Wall Mount Bracket is a compact but sturdy product that ensures a reliable installation of your LCD/Plasma TV. Follow the graphic guide included in the package, you can install your TV on your own with ease. The wall bracket fits most of the wall materials- brick, concrete and wood, making the ideal choice for you to set up your screens.

#### Additional Information

Approval and compliance RoHS
Compatible display size 37"-70"
Support Curved TV Yes

Material Stainless Steel

Load capacity (kg) 40kg

Mount Wall mount

Pan (Swivel) range No
No. of supported display 1
Tilt range No

VESA compatibility 200x200,400x200,300x200,300x250,300x300,400x400,

600x400

Bracket type Fix
Distance to Wall (Profile) 27mm

Product Size 643x425x27mm Mounting Hole Pattern Standard VESA

Installation Solid Wall, Double Stud(406mm/450mm/600mm)

Cable Management No
Product weight (kg) 1.42
Color Black

EAN 4015867227701

Model Number 650330

Package contents 650330 Manual screws kits

TV size 37"-70"

VESA support 200 x 200, 300 x 250, 300 x 300, 400 x 200, 400

x 400, 600 x 400 Dimensions (W x D x H) 425 x 27 x 643 mm

